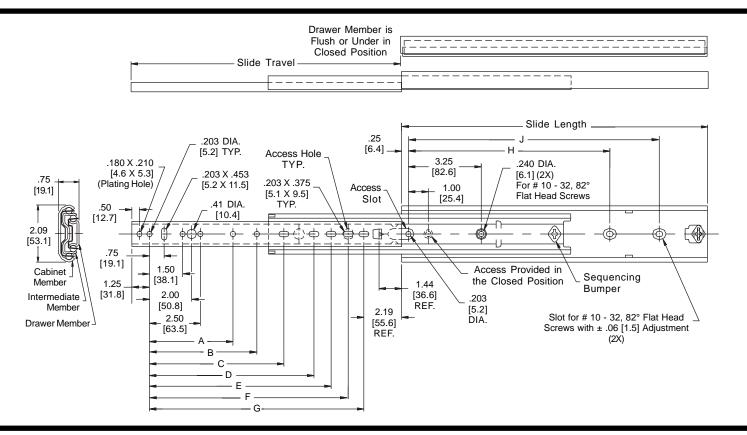


APPLICATIONS: Utility and industrial truck bodies. industrial work stations, heavy duty machine tools and mechanical devices. Use model 3600 whenever a heavy duty, full extension slide is required.

Heavy Duty Slide Full Extension Up to 273 lb. [124 kg.] Capacity



Finish Bright electro-zinc (C) plating

Length 12" to 28" [305mm to 711mm]

Height 2.09" [53.1mm]

Load See chart\*

**Sidespace** .75" + .030/ - .000 [19.1mm + .76/ - .00]

Travel Full Travel

Mounting Side mount only

Hardware Drawer: # 10 - 32 X .50" with #8

slotted pan head

Cabinet: #10 - 32, 82° flat head screw

**Movement** Steel ball bearings

Features Closed position hold-in detent

Part Number	Slide Length	Slide Travel	Load Rating lbs [kg]	Α	В	С	D	E	F	G	н	J
3600-12	12.00 [304.8]	12.00 [304.8]	273 [124]	i	i	ı	6.06 [154.0]	7.06 [179.4]	7.81 [198.4]	8.56 [217.5]	8.25 [209.6]	10.50 [266.7]
3600-14	14.00 [355.6]	14.00 [355.6]	267 [121]	i	i	1	8.06 [204.8]	9.06 [230.2]	9.81 [249 <i>.</i> 2]	10.56 [268.3]	10.25 [260.4]	12.50 [317.5]
3600-16	16.00 [406.4]	16.00 [406.4]	261 [118]	5.00 [127.0]	i	ı	10.06 [255.6]	11.06 [281.0]	11.81 [300.0]	12.56 [319.1]	12.25 [311.2]	14.50 [368.3]
3600-18	18.00 [457.2]	18.00 [457.2]	253 [115]	5.00 [127.0]	i	9.56 [242.9]	12.06 [306.4]	13.06 [331.8]	13.81 [350.8]	14.56 [369.9]	14.25 [362.0]	16.50 [419.1]
3600-20	20.00	20.00	244	5.00	7.50	11.56	14.06	15.06	15.81	16.56	16.25	18.50
	[508.0]	[508.0]	[111]	[127.0]	[190.5]	[293.7]	[357.2]	[382.6]	[401.6]	[420.7]	[412.8]	[469.9]
3600-22	22.00	22.00	233	5.00	7.50	13.56	16.06	17.06	17.81	18.56	18.25	20.50
	[558.8]	[558.8]	[106]	[127.0]	[190.5]	[344.5]	[408.0]	[433.4]	[452.4]	[471.5]	[463.6]	[520.7]
3600-24	24.00	24.00	220	5.00	7.50	15.56	18.06	19.06	19.81	20.56	20.25	22.50
	[609.6]	[609.6]	[100]	[127.0]	[190.5]	[395.3]	[458.8]	[484.2]	[503.2]	[522.3]	[514.4]	[571.5]
3600-26	26.00	26.00	203	5.00	7.50	17.56	20.06	21.06	21.81	22.56	22.25	24.50
	[660.4]	[660.4]	[92]	[127.0]	[190.5]	[446.1]	[509.6]	[535.0]	[554.0]	[573.1]	[565.2]	[622.3]
3600-28	28.00	28.00	182	5.00	7.50	19.56	22.06	23.06	23.81	24.56	24.25	26.50
	[711.2]	[711.2]	[83]	[127.0]	[190.5]	[496.9]	[560.4]	[585.8]	[604.8]	[623.9]	[616.0]	[673.1]

<sup>\*</sup> Load rating based on slides mounted in a 16" wide drawer cycled 10,000 times.

#### **Installation Instructions**

- To ensure proper operation of the slides, make certain that all mounting screws are inserted so that the screw heads are inside the slides. (No washers on the inside of the slides.)
- 2. With slides fully extended, install slide outer members (largest) into cabinet using # 10 32, 82° flat head screws. See Figure 1. Be sure slides are parallel
- 3. Mount drawer to extended slide inner members (smallest) using # 10 32 X .50" with #8 slotted pan head screws. See Figure 2. Leave all screws loose for final adjustment.
- Adjust slide position until movement is smooth. Tighten all screws and if necessary use more to secure slides and complete installation.

## **Slide Ordering Instructions**

Complete your slide order for model 3600 by specifying the following:

	<u>10 each</u>	<u>C</u> 3600 -18 <u>D</u>
Total Slides Required ———		
Slide Finish —		
Slide Model —		
Slide Length —		
Optional Polybag Packaging —		
Includes mounting screws		

# **Optional Screw Hardware Kit**

Kit contains screws to mount one pair of slides. Kit included with D-Pack. Kit ordered separately for bulk.

Total Hardware Kits Required — 4180-0235-XE Kit Part Number — 4180-0235-XE

### **Packaging**

**Distributor (D) Pack:** All lengths are packaged 5 pairs per box. Polybag includes one pair of slides packed with screws.

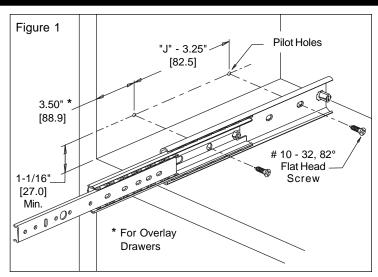
**Bulk (P) Pack:** Lengths 12"-20" 7 pair per box Lengths 22"-28" 5 pair per box

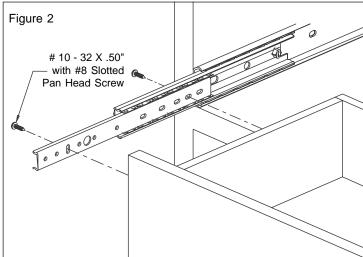
Order screw hardware kit separately. (P/N 4180-0235-XE)

### **Specifications**

Slide members: Cold rolled steel Ball retainers: Cold rolled steel Ball bearings: Carburized steel

**Note:** Specifications, materials, prices, terms, and delivery are subject to change without notice.







ACCURIDE INTERNATIONAL INC.

12311 Shoemaker Avenue Santa Fe Springs, CA 90670

TEL (562) 903-0200 FAX (562) 903-0208 www.accuride.com

Manufacturing, Engineering, and Sales

United States • Germany • Japan • Mexico • United Kingdom

Copyright © 2002 Accuride International Inc. Printed in U.S.A. 3700-9291(9076)-MK029-R4-0102