Transition to

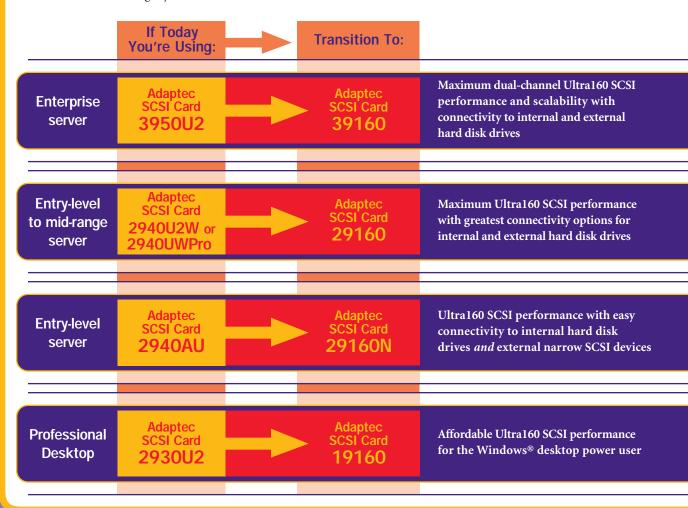
Adaptec® Ultra160 SCSI

Ultra160 SCSITechnology

Adaptec's new Ultra160 SCSI cards deliver on the need for more speed, while taking the risk out of migration.

Adaptec Ultra160 SCSI Cards provide:

- **Highest performance** Twice the speed of Ultra2 SCSI with 160 MByte/sec maximum transfer rate at no additional cost
- No Migration Risk Adaptec's Ultra160 SCSI products are seamlessly backward compatible with Fast, Ultra, Ultra Wide and Ultra2 devices
- Increased Data Integrity New Ultra160 SCSI features such as CRC and Domain Validation optimize data transfer integrity

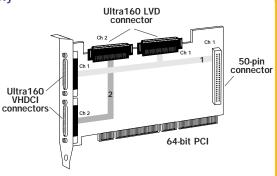




Adaptec SCSICard 39160 For enterprise servers

Maximum two-channel Ultra160 SCSI performance and scalability

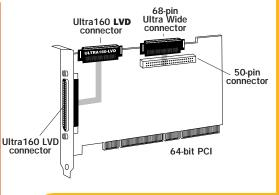
The state of the s		
	3950U2	39160
All major OS support		
Dual channel		
64-bit PCI (32-bit compatible)		
1 Internal 50-pin connector		
2 Internal Ultra2 LVD connectors		
2 Internal Ultra160 LVD connectors		
1 External Ultra2 LVD connector		
2 External Ultra160 VHDCI LVD connectors		



Adaptec SCSICard 29160
For entry-level to mid-range servers

Maximum single-channel Ultra160 performance with greatest connectivity options

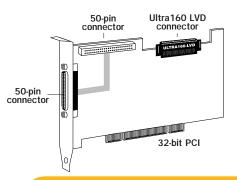
	2940U2W	29160
All major OS support		
SpeedFlex [™] technology		
Internal 68-pin Ultra Wide connector		
Internal 50-pin connector		
Internal Ultra2 LVD connector		
Internal Ultra160 LVD connector		
External 68-pin Ultra2 LVD connector		
External 68-pin Ultra160 LVD connector		
32-bit PCI		
64-bit PCI (32-bit compatible)		
	-	



Adaptec SCSICard 29160N For entry-level servers and workstations

Ultra160 SCSI performance with easy connectivity

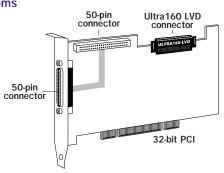
	2940AU	29160N
All major OS support		
32-bit PCI		
SpeedFlex technology		
External 50-pin connector		
Internal 50-pin connector		
Internal Ultra160 LVD connector		



Adaptec SCSICard 19160 For professional Windows desktop systems

Affordable Ultra160 SCSI performance for Windows desktop systems

-		
	2930U2	19160
Windows OS support		
32-bit PCI		
SpeedFlex technology		
External 50-pin connector		
Internal 50-pin connector		
Internal Ultra2 LVD connector		
Internal Ultra160 LVD connector		





For more information: www.adaptec.com/gotscsi