

Piezoelectronic Buzzers(without circuit) PS Series(Pin Terminal/Lead)

Conformity to RoHS Directive

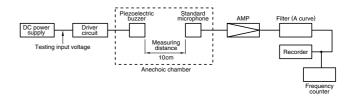
FEATURES

- The PS series are high-performance buzzers that employ unimorph piezoelectric elements and are designed for easy incorporation into various circuits.
- They feature extremely low power consumption in comparison to electromagnetic units.
- Because these buzzers are designed for external excitation, the same part can serve as both a musical tone oscillator and a buzzer
- They can be used with automated inserters. Moisture-resistant models are also available.
- The lead wire type(PS1550L40N) with both-sided adhesive tape installed easily is prepared.

APPLICATIONS

Electric ranges, washing machines, computer terminals, various devices that require speech synthesis output.

SOUND MEASURING METHOD



SPECIFICATIONS AND CHARACTERISTICS

01 2011 104	HONS AND CHAP							
_		External dimensions			Characteristics			
Type	Part No.	Outer diameter	Height	Pitch	Sound pressure	. ,	Input voltage	
		(mm)	(mm)	(mm)	(dB(A)/10cm)	(kHz)	(Vo-p)[Rectangular wave]	
PS12 Type	PS1240P02AT	ø12.2	6.5	5	70 min.	4	3	
1 012 Type	PS1240P02CT	ø12.2	3.5	5	60 min.	4	3	
PS14 Type	PS1440P02BT	ø14	8	5	75 min.	4	3	
F314 Type	PS1420P02AT	ø14	11	5	70 min.	2	5	
	PS1740P02	ø17	8	10	75 min.	4	3	
PS17 Type	PS1740P02C	ø17	5	10	60 min.	4	3	
	PS1720P02	ø17	8	10	70 min.	4 4 4 2 4 4 2 2.7 2 astallation conditation conditatio	3	
PS19 Type	PS1927P02	ø19	10.5 [excluding terminal]	20	90 min.	2.7	10	
	PS1920P02	ø19	10.5 [excluding terminal]	20	80 min.	2	10	
Others	PS1550L40N	ø15	1.6	_	Depend on the in	stallation cond	ition	
Туре	Part No.	Applications		Features				
турс	PS1240P02AT	Applications			• Automotic mountal	olo + 10 7mm r	sitch radial taning	
PS12 Type	PS1240P02AT						1 0	
	PS1240P02CT	For warning an	d alarm sounds of	• Thin type • Automatic mountable • 12.7mm pitch radial taping				
PS14 Type	PS1440P02BT	— home appliance	es(air conditioners,	High sound pressure Automatic mountable 15mm pitch radial taping Automatic mountable of 15mm pitch radial taping				
		refrigerators, fa	n forced heaters,	• Low frequency tone • Automatic mountable • 15mm pitch radial taping				
DO	PS1740P02	cordless teleph	ones, etc.)	High sound pressure Packing in bulk				
PS17 Type	PS1740P02C		=	Thin type • Packing in bulk				
	PS1720P02			Low frequency tone				
	PS1927P02	For potted circu	`	 High sou 	nd pressure • Water-	proof processir	ng element	
PS19 Type	PS1920P02		machines, drying machines, hot water supply systems, etc.)		Low frequency tone			
Others	PS1550L40N	Digital camera		 Compact 	Thin type • Fix in both	th-sided adhes	ive tape	

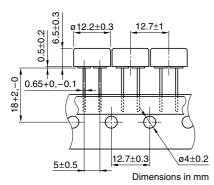
• Conformity to RoHS Directive: This means that, in conformity with EU Directive 2002/95/EC, lead, cadmium, mercury, hexavalent chromium, and specific bromine-based flame retardants, PBB and PBDE, have not been used, except for exempted applications.



PIN TERMINAL TYPE PS12 TYPE PS1240P02AT **FEATURES**

- Miniature size(ø12.2×T6.5mm).
- · High cost performance.
- Suitable for automatic radial taping machine(12.7mm-pitch).

SHAPES AND DIMENSIONS

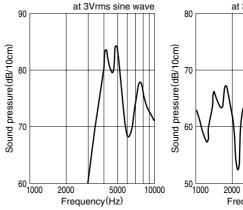




SPECIFICATIONS AND CHARACTERISTICS

Sound pressure		70dBA/ 10cm min.	[at 4kHz, 3V _{0-P} rectangular wave, measuring temperature: 25±5°C, humidity: 60±10%]
Temperature	Operating	−20 to +70°C	
range	Storage	−30 to +80°C	
Maximum input voltage		30V _{0-P} max.	[without DC bias]
Minimum deli	very unit	2500 pieces	[500 pieces/1 reel×5 reels]

FREQUENCY SOUND PRESSURE CHARACTERISTICS **SINE WAVE DRIVE SQUARE WAVE DRIVE**



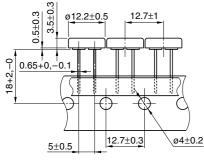
at 3Vo-P square wave 5000 10000 Frequency(Hz)

PS1240P02CT

FEATURES

- Thin type(ø12.2×T3.5mm).
- Suitable for automatic radial taping machine(12.7mm-pitch).

SHAPES AND DIMENSIONS



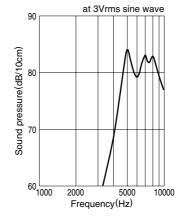


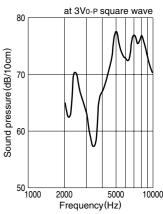


SPECIFICATIONS AND CHARACTERISTICS

Sound pressure		60dBA/ 10cm min.	uat 4kHz, 3vo-P rectangular wave, measuring temperature: 25±5°C, humidity: 60±10%]
Temperature Operating		−20 to +70°C	
range	Storage	−30 to +80°C	
Maximum input voltage		30V _{0-P} max.	[without DC bias]
Minimum deli	very unit	2500 pieces	[500 pieces/1 reel×5 reels]

FREQUENCY SOUND PRESSURE CHARACTERISTICS SINE WAVE DRIVE **SQUARE WAVE DRIVE**





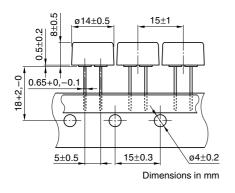
[•] All specifications are subject to change without notice.



PS14 TYPE PS1440P02BT FEATURES

- High sound pressure.
- Miniature size(ø14×T8mm).
- Suitable for automatic radial taping machine(15mm-pitch).

SHAPES AND DIMENSIONS

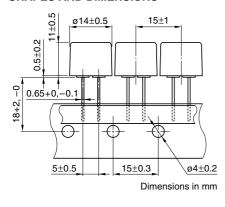




PS1420P02AT FEATURES

- Low frequency tone(2kHz).
- Suitable for automatic radial taping machine(15mm-pitch).

SHAPES AND DIMENSIONS

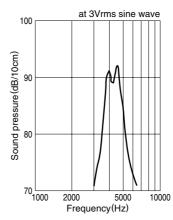


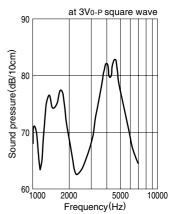


SPECIFICATIONS AND CHARACTERISTICS

75dBA/ 10cm min.	[at 4kHz, 3Vo-P rectangular wave, measuring temperature: 25±5°C, humidity: 60±10%]
−20 to +70°C	
−30 to +80°C	
30V _{0-P} max.	[without DC bias]
1750 pieces	[350 pieces/1 reel×5 reels]
	10cm min. -20 to +70°C -30 to +80°C 30Vo-P max.

FREQUENCY SOUND PRESSURE CHARACTERISTICS SINE WAVE DRIVE SQUARE WAVE DRIVE

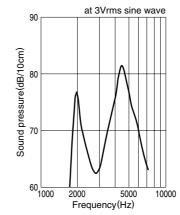


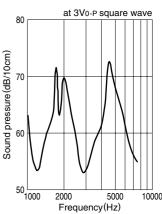


SPECIFICATIONS AND CHARACTERISTICS

Sound pressure		70dBA/ 10cm min.	[at 2kHz, 5Vo-P rectangular wave, measuring temperature: 25±5°C, humidity: 60±10%]
Temperature Operating		–20 to +70°C	
range	Storage	-30 to +80°C	
Maximum input voltage		30V _{0-P} max.	[without DC bias]
Minimum deliv	very unit	1750 pieces	[350 pieces/1 reel×5 reels]

FREQUENCY SOUND PRESSURE CHARACTERISTICS SINE WAVE DRIVE SQUARE WAVE DRIVE





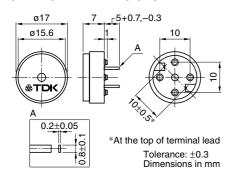
[•] All specifications are subject to change without notice.

&TDK

PS17 TYPE PS1740P02 FEATURES

- High sound pressure.
- Minimum delivery unit.

SHAPES AND DIMENSIONS

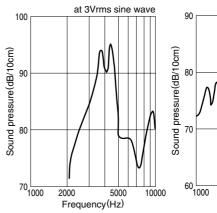




SPECIFICATIONS AND CHARACTERISTICS

Sound pressure		75dBA/ 10cm min.	[at 4kHz, 3V _{0-P} rectangular wave, measuring temperature: 25±5°C, humidity: 60±10%]
Temperature Operating		–20 to +70°C	
range	Storage	−30 to +80°C	
Maximum input voltage		20V _{0-P} max.	[without DC bias]
Minimum delivery unit		1920 pieces	

FREQUENCY SOUND PRESSURE CHARACTERISTICS SINE WAVE DRIVE SQUARE WAVE DRIVE

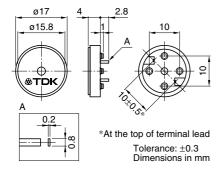


at 3Vo-P square wave (wo) 1000 80 1000 2000 5000 10000 Frequency(Hz)

PS1740P02C FEATURES

- · Low profile type.
- Minimum delivery unit.

SHAPES AND DIMENSIONS

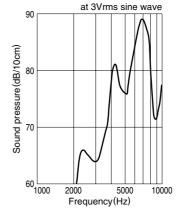


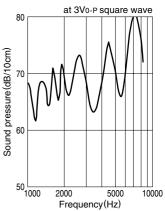


SPECIFICATIONS AND CHARACTERISTICS

Sound pressure		60dBA/ 10cm min.	[at 4kHz, 3Vo-P rectangular wave, measuring temperature: 25±5°C, humidity: 60±10%]
Temperature Operating		–20 to +70°C	
range	Storage	−30 to +80°C	-
Maximum input voltage		20V _{0-P} max.	[without DC bias]
Minimum delivery unit		1920 pieces	

FREQUENCY SOUND PRESSURE CHARACTERISTICS SINE WAVE DRIVE SQUARE WAVE DRIVE





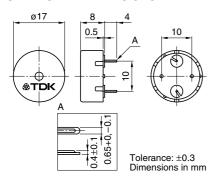
[•] All specifications are subject to change without notice.



PS17 TYPE PS1720P02 FEATURES

- Low frequency tone.
- · High sound pressure.

SHAPES AND DIMENSIONS

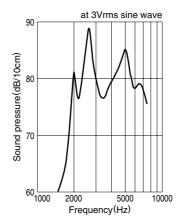


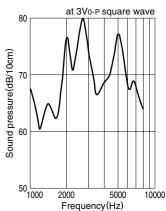


SPECIFICATIONS AND CHARACTERISTICS

Sound pressure		70dBA/ 10cm min.	[at 2kHz, 3V _{0-P} rectangular wave, measuring temperature: 25±5°C, humidity: 60±10%]
Temperature Operating		−20 to +70°C	
range	Storage	−30 to +80°C	
Maximum input voltage		30V _{0-P} max.	[without DC bias]
Minimum deliv	ery unit	1500 pieces	

FREQUENCY SOUND PRESSURE CHARACTERISTICS SINE WAVE DRIVE SQUARE WAVE DRIVE

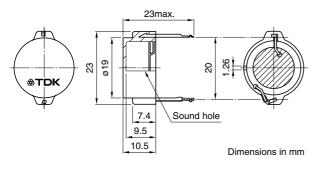




PS19 TYPE PS1920P02 FEATURES

- Low frequency tone(2kHz).
- Piezo element is coated with water proof processing.

SHAPES AND DIMENSIONS



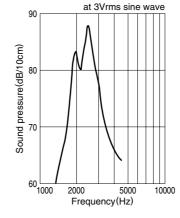
• It considers that water escapes from sound release hole and please decide an attachment angle.

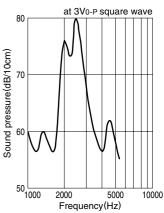


SPECIFICATIONS AND CHARACTERISTICS

Sound pressure		80dBA/ 10cm min.	[at 2kHz, 10Vo-P rectangular wave, measuring temperature: 25±5°C, humidity: 60±10%]
Temperature Operating		–20 to +70°C	
range	Storage	−30 to +80°C	
Maximum input voltage		20V _{0-P} max.	[without DC bias]
Minimum delivery unit		600 pieces	

FREQUENCY SOUND PRESSURE CHARACTERISTICS SINE WAVE DRIVE SQUARE WAVE DRIVE





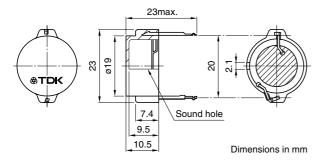
[•] All specifications are subject to change without notice.



PS19 TYPE PS1927P02 FEATURES

- · High sound pressure.
- · Piezo element is coated with water proof processing.

SHAPES AND DIMENSIONS



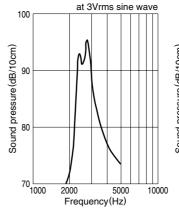
• It considers that water escapes from sound release hole and please decide an attachment angle.

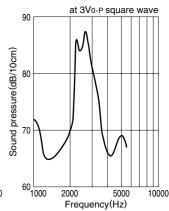


SPECIFICATIONS AND CHARACTERISTICS

Sound pressure		90dBA/ 10cm min.	[at 2.7kHz, 10Vo-P rectangular wave, measuring temperature: 25±5°C, humidity: 60±10%]
Temperature Operating		–20 to +70°C	
range	Storage	−30 to +80°C	
Maximum input voltage		20V _{0-P} max.	[without DC bias]
Minimum delivery unit		600 pieces	

FREQUENCY SOUND PRESSURE CHARACTERISTICS SINE WAVE DRIVE SQUARE WAVE DRIVE



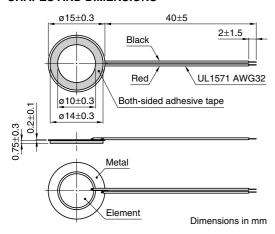


LEAD WIRE TYPE PS15 TYPE PS1550L40N

FEATURES

- Miniature size(ø15×T1.6mm).
- High cost performance.
- The installation of this type is easy with both-sided tape.
- This product adopts an excellent both-sided adhesive tape in bonding and the sound characteristic.

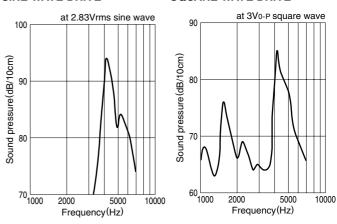
SHAPES AND DIMENSIONS



SPECIFICATIONS AND CHARACTERISTICS

Temperature	Operating	–20 to +70°C		
range	Storage	−30 to +80°C		
Maximum input voltage		20V _{0-P} max.	[without DC bias]	
Minimum delivery unit		4000 pieces		

FREQUENCY SOUND PRESSURE CHARACTERISTICS SINE WAVE DRIVE SQUARE WAVE DRIVE



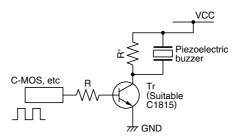
^{*} The frequency characteristic changes depending on the case shape and the installation method.

ATDK

PRECAUTIONS FOR USE

- Do not apply DC bias to the piezoelectric buzzer; otherwise insulation resistance may become low and affect the performance.
- Do not supply any voltage higher than applicable to the piezoelectric buzzer.
- Do not use the piezoelectric buzzer outdoors. It is designed for indoor use. If the piezoelectric buzzer has to be used outdoors, provide it with waterproofing measures; it will not operate normally if subjected to moisture.
- Do not wash the piezoelectric buzzer with solvent or allow gas to enter it while washing; any solvent that enters it may stay inside a long time and damage it.
- A piezoelectric ceramic material of approximately 100µm thick is used in the sound generator of the buzzer. Do not press the sound generator through the sound release hole otherwise the ceramic material may break. Do not stack the piezoelectric buzzers without packing.
- Do not apply any mechanical force to the piezoelectric buzzer; otherwise the case may deform and result in improper operation.
- Do not place any shielding material or the like just in front of the sound release hole of the buzzer; otherwise the sound pressure may vary and result in unstable buzzer operation. Make sure that the buzzer is not affected by a standing wave or the like.
- Be sure to solder the buzzer terminal at 350°C max.(80W max.)(soldering iron trip) within 5 seconds using a solder containg silver.
- Avoid using the piezoelectric buzzer for a long time where any corrosive gas (H₂S, etc.) exists; otherwise the parts or sound generator may corroded and result in improper operation.
- · Be careful not to drop the piezoelectric buzzer.

RECOMMENDED OPERATING CIRCUIT EXAMPLE



 $^{\!*}$ Resistor to do charging and discharging to a piezoelectric element (Value of about 1k Ω is good efficiency).