



# **700 Series AC Dielectric Test Sets**

High Voltage AC Test Systems

■ Hipotronics standard line of AC Test Systems are designed to perform high voltage AC tests on electrical apparatus in accordance with IEC60, IEEE 4 and IEC 270 and other national test standards. A variety of mechanical configurations are available to suit different installation conditions. Some models can be supplied in mobile versions when it is difficult to move the test object to the test area.

Hipotronics AC Dielectric Test Sets are available in a wide range of voltage and power ratings with exceptional reliability, durability and functionality. No matter what your requirement, Hipotronics has an affordably priced, highly reliable test solution to meet your needs.



Standard System Controller

CAC-PLC: Auto & Manual Programmable Logic Controller

## **FEATURES**

- ☑ Continuously adjustable test output voltage
- **Designed** to operate from 10% to 100% of the maximum rated output voltage
- ☑ Easily accessible meter recalibration access
- Adjustable Overload from 10 to 100% of rated current output
- ☑ Backup Breaker overload safety situation
- ✓ Output Connected voltmeter and ammeter
- ✓ **Zero start interlock** ensures that the voltage control is at a minimum before HV can be energized
- ☑ Rated current available from zero to rated voltage

## **BENEFITS**

**Simple to Use** – minimal amount of setup time and intuitive control panel allows simple testing

**Surge-compensated** HV transformer windings for withstanding flashovers at full voltage

**Output Connected Meters** ensures for fast accurate readings

**Surge and Transient Protection** on all meters, transformers, etc.

**Partial Discharge Testing -** low PD levels available at full output voltage (PD level needs to be specified when ordering and may require additional components)

# **APPLICATIONS**

- → Rotating Machines
- → Switchgear
- **→** Insulating Materials
- **→** Instrument Transformers
- → Connectors
- **→** Transformers
- → Capacitors
- → Bushings
- → Sample Cable Lengths
- → Transmission Line Hardware
- Arrestors
- → HV Components







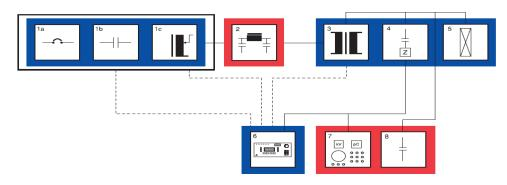








## One-Line Diagram for AC Test System Setup




- 1a. Input Circuit Breaker
- 1b. HV ON/OFF Contactor
- 1c. Voltage Regulator
- 2. LV Filter
- 3. HV Transformer

- 4. Coupling Capacitor (PSF)
- 5. Test Object
- 6. System Controls
- 7. PD Detector
- 8. Capacitor

# **STANDARD OPTIONS**

- OT248 Windows XP Based AC System Controller
- Partial Discharge Free AC Sources
- · Remote PLC controller\*







\*Note: Standard AC dielectric systems have PLC controller mounted into the regulator cabinet. For a remote PLC, an optional line item must be quoted.









### **SELECTING AN AC TEST SET**

In order to properly size an AC Test Set, it is necessary to have the following information:

- Maximum test voltage required The maximum test voltage is determined by the relevant standard that equipment is being built to plus any additional userdefined over sizing to take into account changes to test standards, or special end-user requirements.
- 2. The power rating to determine the power rating, the capacitance, resistance or inductance of the load must be known. High voltage test objects are usually capacitive in nature.
- 3. PD requirements Partial discharge testing is usually performed at lower levels than AC withstand levels. If PD testing is required it is necessary to know the PD sensitivity level for the test and the test voltage. Specifying too high a PD test voltage or unnecessarily low PD free rating for the system inflates the cost of a test system.
- 4. Environment Most testing is done indoors in reasonable environments. If the HV test transformer is to be located outdoor or in a harsh environment, bushing size and tank design will change.

## **CURRENT VERSUS CAPACITIVE LOAD**

If the load is predominantly capacitive, the test current required can be calculated by using the following formula:

 $A = 2\pi f CV$ 

#### Where:

- A = Test current in Amps
- **f** = Test frequency in Hertz
- **C** = Total test load capacitance in Farads
- V = Test voltage in Volts

Once these four things are known, the test voltage and load current can be used to determine the rating of the system. We suggest that you consider rating your system 10 to 20% higher in voltage and up to 50% higher in current to accommodate future, unanticipated test requirement changes.

# **ACCESSORIES**



2820a & 2840 C / tanδ bridges



DDX Series Partial Discharge Detectors







# **TECHNICAL SPECIFICATIONS**

## **1kVA Power Rating**

General	705-1	710-1	715-1	720-1	730-1	
Input Voltage			120V, 60Hz –A ve	ersion		
input voltage	230V, 50Hz -B version					
Max Output Voltage	5kV AC	10kV AC 15kV AC		20kV AC	30kV AC	
Output Current	200mA	100mA	67mA	50mA	33mA	
Output Connection		Shielded Cable Out	put	Epoxy Outp	out Bushing	
Metering		4.5" analog meters, ±2% full scale accuracy				
Duty Cycle	1kVA 1 hr. ON, 1 hr. OFF 6 times per day 1kVA 1 hr. ON, 1 hr. Off 6 times per					
Control Dimensions	21.25"W x 15"H x 15.625"D					
CONTROL DIFFICUSIONS			(540mm x 381mm x	391mm)		
Control		Net 85lbs (39kg)	1	Net 81lbs (37kg)		
Weights		riot dolbs (d7kg)		Net ones (orkg)		
High Voltage		In Controller		12"W x 12	?"H x 11"D	
Dimensions		III COIIII Ollei		(305mm x 305	x 305mm x 279mm)	
High Voltage		In Controller		40lbs (18kg)	45lbs (20kg)	
Weight		III COITH OHE	40105 (16kg)	43103 (20kg)		
Regulator	La Cantasillari					
Dimensions	In Controller					
Regulator Weight	In Controller					

Note: Dimensions and Weights are Approximate

# **2kVA Power Rating**

General	705-2	710-2	715-2	730-2	750-2	
Innut Valtage	120V, 60Hz –A version					
Input Voltage			230V, 50Hz -B ve	rsion		
Max Output Voltage	5kV AC	10kV AC	15kV AC	30kV AC	50kV AC	
Output Current	400mA	200mA	133mA	67mA	40mA	
Output Connection	Shielded Cable Output Epoxy Output Bushing					
Metering	4.5" analog meters, ±2% full scale accuracy					
Duty Cycle	1kVA 1 hr. ON, 1 hr. OFF 6 times per day			1kVA 1 hr. ON, 1 hr. Off 6 times per day		
Control / Regulator			21.25"W x 15"H x 15	5.625″D		
Dimensions			(540mm x 381mm x 3	391mm)		
Control / Regulator Weights	Net 95lbs (43kg)			Net 70lb	os (32kg)	
High Voltage Dimensions	In Control / Regulator Section			12"W x 12"H x 11"D (305 x 305 x 279mm)	14"W x 14"H x 12"D (356 x 356 x 305mm)	
High Voltage Weight	In	Control / Regulator	Section	Net 60lbs (27kg)	Net 72lbs (33kg)	

Note: Dimensions and Weights are Approximate









## **5kVA Power Rating**

General	705-5	715-5	730-5	775-5	7100-5		
Innest Valtage	230V, 50/60Hz						
Input Voltage		Ot	her Inputs Available, Co	nsult Factory			
Max Output Voltage	5kV AC	15kV AC	30kV AC	75kV AC	100kV AC		
Output Current	1000mA	333mA	167mA	67mA	50mA		
Output Connection	Shielded Ou	Shielded Output Cable Epoxy Output Bushing					
Metering	Digital, 1% of FS, range 10-100% of system output						
Duty Cycle	1 hr. ON, 1 hr. OFF / Continuous @ 4kVA						
Control/Regulator	23"W x 51	"H x 26"D	21.	25"W x 20.50"H x 19.62	5″D		
Dimensions	(584 x 1295	5 x 660mm)		(540 x 521 x 498mm)			
Control/Regulator Weights	Net 550bs (250kg) Net 150lbs (68kg)						
High Voltage	In Control / Regulator Section		21"Wx23"Hx36"D	21"Wx36"Hx40"D	21"Wx36"Hx48"D		
Dimensions			(533x914x991mm)	(533x914x1016mm)	(533x914x1219mm)		
High Voltage Weight	In Control / Regulator Section		Net 450lbs (204kg)	Net 850lbs (386kg)	Net 1100lbs (499kg)		

Note: Dimensions and Weights are Approximate

Other Output Ratings Available, Consult Factory with Your Requirements

# 10kVA Power Rating

General	705-10	715-10	730-10	775-10	7100-10		
In west Wellers	230V, 50/60Hz						
Input Voltage		Other Inputs Available, Consult Factory					
Max Output Voltage	5kV AC	15kV AC	30kV AC	75kV AC	100kV AC		
Output Current	2000mA	667mA	333mA	133mA	100mA		
Output Connection	Shielded O	Shielded Output Cable Epoxy Output Bushing					
Metering		Digital, 1% of FS, range 10-100% of system output					
Duty Cycle		10kVA	1 hr. ON, 1 hr. OFF/Co	ntinuous @ 7.5kVA			
Control / Regulator			23"W x 51"H x 2	26″D			
Dimensions			(584mm x 1295mm)	< 660mm)			
Control / Regulator Weights	Net 600lb	Net 600lbs (272kg) Net 550lbs (250kg)					
High Voltage Dimensions	In Control / Regulator Section		21"Wx23"Hx36"D (533x914x991mm)	21"Wx36"Hx40"D (533x914x1016mm)	21"Wx36"Hx48"D (533x914x1219mm)		
High Voltage Weight	In Control / Regulator Section		Net 550lbs (250kg)	Net 1000lbs (454kg)	Net 1100lbs (499kg)		

Note: Dimensions and Weights are Approximate

- Other Output Ratings Available, Consult Factory with Your Requirements
- Porcelain Condenser Bushings are used on systems rated >100kV with a approximate load rating of 400pF









## 20kVA Power Rating

General	705-20	715-20	730-20	775-20	7100-20		
Innut Valtage	480V, single phase, 60Hz						
Input Voltage			380V, single phase,	50Hz			
Max Output Voltage	5kV AC	15kV AC	30kV AC	75kV AC	100kV AC		
Output Current	4000mA	1333mA	667mA	267mA	200mA		
Output Connection	Shielded O	utput Cable		Epoxy Output Bushing			
Metering	Digital, 1% of FS, range 10-100% of system output						
Duty Cycle		20kVA	1 hr. ON, 1 hr. OFF/ Cor	ntinuous @ 15kVA			
Control / Regulator			25"W x 73"H x 2	5″D			
Dimensions			(635 x 1855 x 635	mm)			
Control / Regulator Weights	Net 750lbs (340kg) Net 600lbs (272kg)						
High Voltage	In Control / Do	gulator Castian	21"Wx36"Hx39"D	21"Wx36"Hx40"D	21"Wx36"Hx48"D		
Dimensions	iii Control / Re	gulator Section	(533x914x991mm)	(533x914x1016mm)	(533x914x1219mm)		
High Voltage Weight	In Control / Regulator Section		Net 900lbs (408kg)	Net 950lbs (432kg)	1300lbs (590kg)		

Note: Dimensions and Weights are Approximate

- Other Output Ratings Available, Consult Factory with Your Requirements
- Porcelain Condenser Bushings are used on systems rated >100kV with a approximate load rating of 400pF

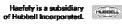
## 40kVA Power Rating

General	705-40	710-40	715-40	720	-40	750-40	7100-40	
Input Voltage	480V, single phase, 60Hz							
input voitage		380V, single phase, 50Hz						
Max Output Voltage	5kV AC	10kV AC	15kVA AC	20k\	/ AC	50kV AC	100kV AC	
Output Current	8000mA	4000mA	2666mA	2000	)mA	800mA	400mA	
Output Connection		Shielded Output Cable				Epoxy Output Bushing		
Metering			Digital, 1% of	FS, range 1	0-100% o	f system output		
Duty Cycle			40kVA 1 hr.	ON, 1 hr. O	FF/Continu	ious @ 30kVA		
Control / Regulator	30	"W x 73"H x 4	2″D			25"W x 73"H x 30"D		
Dimensions	(762	x 1855 x 106	7mm)			(635 x 1855 x 672mm)	)	
Control / Regulator	Ne	t 1300lbs, (59	Oka)			800lbs (363kg)		
Weights	110	1300103, (37	okg)			ooolb3 (oookg)		
High Voltage	In Cont	rol / Pogulato	r Section	21"Wx36	"Hx39"D	21"Wx36"Hx39"D	30"Wx40"Hx48"D	
Dimensions	In Control / Regulator Section			(533x914	x991mm)	(533x914x991mm)	(533x914x991mm)	
High Voltage	In Cont	rol / Pogulato	r Section	Net 12	200lbs	Net 1700lbs	Net 2070lbs	
Weight	In Control / Regulator Section		(544	kg)	(771kg)	(941kg)		

Note: Dimensions and Weights are Approximate

- Other Output Ratings Available, Consult Factory with Your Requirements
- Porcelain Condenser Bushings are used on systems rated >100kV with a approximate load rating of 400pF









## **60kVA Power Rating**

General	705-60	720-60	760-60	7100-60			
Innut Valtage		480V, single	phase, 60Hz				
Input Voltage	380V, single phase, 50Hz						
Max Output Voltage	5kV AC	20kV AC	60kV AC	100kV AC			
Output Current	12000mA	3000mA	1000mA	600mA			
Output Connection	Shielded Output Cable	Shielded Output Cable Epoxy Output Bushing					
Metering		Digital, 1% of FS, range 10-100% of system output					
Duty Cycle		60kVA 1 hr. ON, 1 hr. C	OFF/ Continuous @ 50kVA				
Control / Regulator	30"W x 73"H x 42"D		25"W x 73"H x 30"D				
Dimensions	(762 x 1855 x 1067mm)		(635 x 1855 x 672mm)				
Control / Regulator Weights	Net 1500lbs (680kg) 900lbs (408kg)						
High Voltage	In Control / Regulator	29"Wx37"Hx40"D	34"Wx42"Hx49"D	34"Wx48"Hx55"D			
Dimensions	Section	737x940x1016mm	864x1067x1245mm	864x1220x1397mm			
High Voltage	In Control / Regulator	Net 1600lbs	Net 2000lbs	Net 2540lbs			
Weight	Section	(726 kg)	(907 kg)	(1155 kg)			

Note: Dimensions and Weights are Approximate

- Other Output Ratings Available, Consult Factory with Your Requirements
- Porcelain Condenser Bushings are used on systems rated >100kV with a approximate load rating of 400pF

# 100kVA Power Rating

General	720-100	750-100	775-100	7100-100			
Innut Valtana		480V, sing	le phase, 60Hz				
Input Voltage	380V, single phase, 50Hz						
Max Output Voltage	20kV AC	50kV AC	75kV AC	100kV AC			
Output Current	5000mA	2000mA	1333mA	1000mA			
Output Connection		Epoxy O	utput Bushing				
Metering		Digital, 1% of FS, range 10-100% of system output					
Duty Cycle		100kVA 1 hr. ON, 1 hr	. OFF/Continuous @ 75kVA				
Control / Regulator		30"W x 73"H x 42"D					
Dimensions		(762 x 18	55 x 1067mm)				
Control / Regulator		Net 140	Olbs (635 kg)				
Weights		Net 140	olbs (635 kg)				
High Voltage	30"Wx39"Hx40"D	30"Wx39"Hx40"D	34"Wx45"Hx58"D	34"Wx42"Hx53D			
Dimensions	762x991x1016mm	762x991x1016mm	864x1143x1473mm	864x1067x1346mm			
High Voltage	Net 2600lbs	Net 2800lbs	Net 2900lbs	Net 3100lbs			
Weight	(1182 kg)	(1273 kg)	(1315 kg)	(1409 kg)			

Note: Dimensions and Weights are Approximate

- Other Output Ratings Available, Consult Factory with Your Requirements
- $\bullet \qquad \text{Porcelain Condenser Bushings are used on systems rated} > 100 \text{kV with a approximate load of } 400 \text{pF}$

Europe, Asia, South & Central America, Australia

Haefely Test AG Birsstrasse 300 4052 Basel Switzerland

+ 41 61 373 4111 + 41 61 373 4912 sales@tettex.com China

Haefely Test AG – Beijing Office 8-1-602, Fortune Street No. 67, Chaoyang Road, Chaoyang District Beijing, 100025 P. R. China

> + 86 10 8578 8099 + 86 10 8578 9908 sales@haefely.com.cn

North America Hipotronics Inc. 1650 Route 22 PO Box 414 Brewster, NY 10509

\* + 1 845 279 3644 + 1 845 279 2467 \*\*sales@hipotronics.com









