# w<u>ww.CableCo</u>n.co.kr 케이블 콘(주) 0707-434-7701

# K-Loc® Series



- 50 Ohm Nominal Impedance.
- · Positive-lock coupling mechanism.
- Designed to replace BNC connectors in high-density applications.
- · Small & lightweight.
- · Interchangeable with equivalent Lemo® type connectors.

#### SPECIFICATIONS

#### MATERIAL

Body: Brass or Beryllium Copper

Crimp Sleeves: Commercial Bronze Alloy

Center Contacts: Brass or Beryllium Copper

(Male)

Beryllium Copper

(Female)

Outer Contacts: Beryllium Copper (Male)

Teflon® Insulators:

FINISHES

Nickel Body: Center Contacts:

Gold

#### ELECTRICAL

50 Ohms Impedance:

500 Volts RMS Voltage Rating: Insulation Resistance: 5000 Megohms Contact Resistance: 6 Milliohms

MECHANICAL

Life: 500 Cycles

Cable Retention: 10 to 40 Pounds

(Depending on Cable)

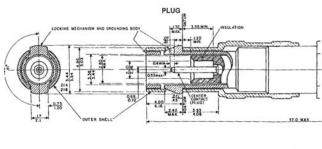
#### ENVIRONMENTAL

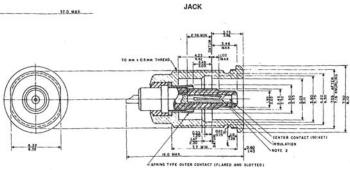
Temperature Range: -65° C to +165° C

Corrosion: MIL-STD-202, Method 101,

Condition B

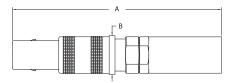
#### INTERFACE DIMENSIONS







# STRAIGHT PLUGS - K-GRIP, JR.



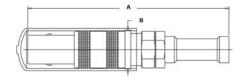
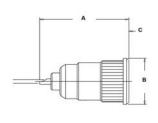
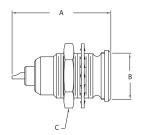


FIGURE 1

FIGURE 2

# RECEPTACLES





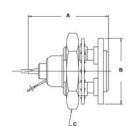
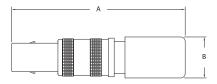


FIGURE 3

FIGURE 4

FIGURE 5

# ADAPTER - WITHIN SERIES



#### FIGURE 6

Item Number	Military PN	Product Description	Gender	Finish	A	Dim B	ensions C	D	Cable Group	Cable Procedure	Crimp Die	Mounting Hole	Figure #
1075-2		Plug, Crimp	М	Nickel	1.440	0.270			D	CP-458	KTH-2027		1
1075-1		Plug, Weatherproof Crimp	М	Nickel	1.370	0.270			В	CP-459	KTH-2082		2
1075-13-9		Plug, Weatherproof Crimp	М	Nickel	1.430	0.270			16	3-644-1	KTH-2232		2
1074-5		Receptacle	F	Nickel	0.610	0.310	0.040			SOLDER		K	3
1074-1 QD		Receptacle, Bulkhd, Front Mt	F	Nickel	0.610	0.310	0.340			SOLDER		L	4
1074-4		Receptacle, Bulkhd, Iso Ground	F	Nickel	0.610	0.500	0.500			SOLDER		М	5
1725-1		Termination, 50 Ohm, 1%	М	Nickel	1.190	0.280							6
1079-7		Within Series Adapter, Bulkhd	F-F	Nickel	0.820	0.400	0.340	0.040				L	N/S